# **ONPOW**



## **LAS2GQ Series**

























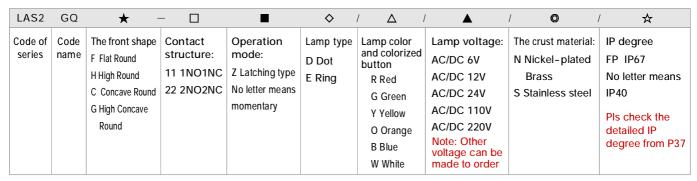








## Part-number Description >>



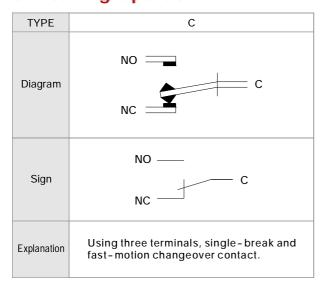
Note: PIs read the catalog carefully ,and choose the right part – number according to the sign.

## Lamp Ratings >>>

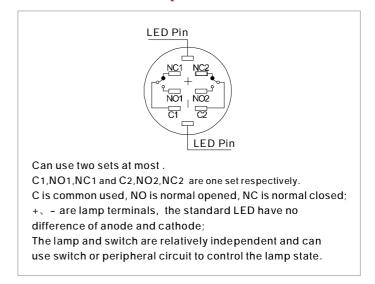
Lamp Type	LED lamp(AC/DC)			R //	
LED Color		R G Y	0 B W		a
Life	40000 hours (Reference)				<ul><li>Using AC/DC LED lamp, the terminals</li></ul>
Rated Voltage	AC/DC6V	AC/DC12V	AC/DC110V	Circuit	have no difference of anode and cathode:
Nated Voltage	AC/DC24V	AC/DC36V	AC/DC220V	Diagram	<ul> <li>Using inner resistance for the lamp</li> </ul>
Rated Current	About 15mA		About 3mA		below 60V. Using 6V lamp when the lamp voltage is above 60V, and need
Dropping Way	Inner resistance		Outer resistance when using 6V lamp		connect outer dropping resistance.

Note: DC LED and other voltage can be made to order.

## Switching Operation >>



## **Terminal Description** >>>



## Installation Effect >>



www.onpow.com 14

# LAS2GQ ONPOW

### Metal push button



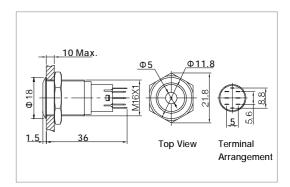
- Φ 16mm Diameter
- Switch Rating: 3A/250VAC
- Contact Configuration: 1NO1NC/2NO2NC
- Operation Type: Momentary/Latching
- The Front Shape: Flat Round
- The Crust Material: Stainless Steel/ Nickel Plated Brass
- IP Degree:IP40/IP67, IK09

# 10 Max. 10 Max. 10 Max. 11.5 Top View Terminal Arrangement

## Metal dot illuminated push button



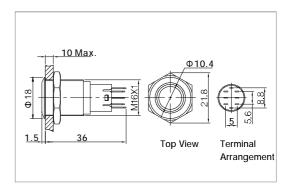
- Φ 16mm Diameter
- Switch Rating: 3A/250VAC
- Contact Configuration: 1NO1NC/2NO2NC
- Operation Type: Momentary/Latching
- The Front Shape: Flat Round
- The Crust Material: Stainless Steel/ Nickel Plated Brass
- Dot Illuminated
- IP Degree:IP40/IP67, IK09



## Metal ring illuminated push button



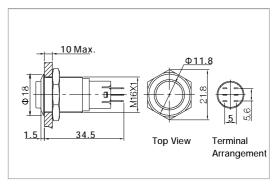
- Φ 16mm Diameter
- Switch Rating: 3A/250VAC
- Contact Configuration: 1NO1NC/2NO2NC
- Operation Type: Momentary/Latching
- The Front Shape: Flat Round
- The Crust Material: Stainless Steel/ Nickel Plated Brass
- Ring Illuminated



## Metal push button



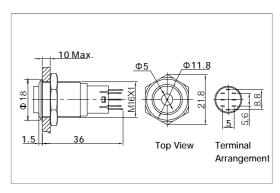
- Φ 16mm Diameter
- Switch Rating: 3A/250VAC
- Contact Configuration: 1NO1NC/2NO2NC
- Operation Type: Momentary/Latching
- The Front Shape: High Round
- The Crust Material: Stainless Steel/ Nickel Plated Brass
- IP Degree:IP40/IP67, IK09



## Metal dot illuminated push button



- Φ 16mm Diameter
- Switch Rating: 3A/250VAC
- Contact Configuration: 1NO1NC/2NO2NC
- Operation Type: Momentary/Latching
- The Front Shape: High Round
- The Crust Material: Stainless Steel/ Nickel Plated Brass
- Dot Illuminated
- IP Degree:IP40/IP67, IK09



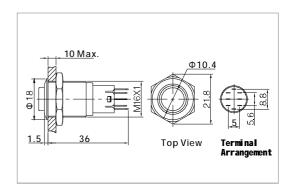
15



## Metal ring illuminated push button



- Φ 16mm Diameter
- Switch Rating: 3A/250VAC
- O Contact Configuration: 1NO1NC/2NO2NC
- Operation Type: Momentary/Latching
- The Front Shape: High Round
- The Crust Material: Stainless Steel/ Nickel Plated Brass
- Ring Illuminated



Specification		LAS2GQF-□■/◎/☆ LAS2GQH-□■/◎/☆	LAS2GQF-□■D/△/▲/◎/☆ LAS2GQH-□■D/△/▲/◎/☆	LAS2GQF-□■E/△/▲/◎/☆ LAS2GQH-□■E/△/▲/◎/☆
The F	Front Shape	Flat Round High Round	Flat Round High Round	Flat Round High Round
Term	inal Type	Pin Terminal(1.8×0.4mm)	Pin Terminal(1.8×0.4mm)	Pin Terminal (1.8 $\times$ 0.4 mm)
Switc	ching	C(single-break fast-motion changeover contact)	C(single-break fast-motion changeover contact)	C(single-break fast-motion changeover contact)
Max.	Switch Rating	Ith:3A Ui:250VAC	Ith:3A Ui:250VAC	Ith:3A Ui:250VAC
Cont	act Resistance	≤50mΩ	≤50mΩ	≤50mΩ
Insula	ation Resistance	≥1000MΩ	≥1000MΩ	≥1000MΩ
Dielectric Intensity		2000VAC	2000VAC	2000VAC
Oper	ating Temp	-20℃ ~ +55℃	-20℃ ~ +55℃	-20℃ ~ +55℃
Mech	nanical Life	200,000 cycles	200,000 cycles	200,000 cycles
Elect	trical Life	50,000 cycles	50,000 cycles	50,000 cycles
Pane	el Thickness	1 ~ 10mm	1 ~ 10mm	1 ~ 10mm
Torqu	ue	5 ~ 14Nm	5 ~ 14Nm	5 ~ 14Nm
Oper	ation Pressure	2.5~4N	2.5~4N	2.5~4N
Oper	ation Travel	About 2.8mm	About 2.8mm	About 2.8mm
IP De	egree	IP40/IP67,IK09	IP40/IP67,IK09	IP40/IP67,IK09
	Contact	Silver Alloy	Silver Alloy	Silver Alloy
	Button	Stainless Steel/Nickel Plated Brass	Stainless Steel/Nickel Plated Brass	Stainless Steel/Nickel Plated Brass
Material	Body	Stainless Steel/Nickel Plated Brass	Stainless Steel/Nickel Plated Brass	Stainless Steel/Nickel Plated Brass
	Base	PBT	PBT	PBT
	RoHS	Made to order	Made to order	Made to order
	Туре	Without Lamp	Dot Illuminated(LED)	Ring Illuminated(LED)
LED	Rated Voltage		6V / 12V / 24V / 110V / 220V	6V / 12V / 24V / 110V / 220V
Spec.	Color		R G Y O B W	R G Y O B W
	Life	<del></del>	40000 hours	40000 hours

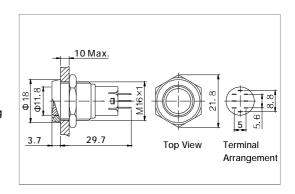
www.onpow.com 16



## Anti-vandal metal push button



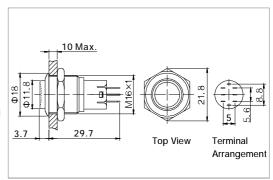
- Φ 16mm Diameter
- Switch Rating: 3A/250VAC
- Contact Configuration:1NO1NC/2NO2NC
- Operation Type: Momentary/Latching
- The Front Shape: Concave Round
- The Crust Material: Stainless Steel/ Nickel Plated Brass
- IP Degree:IP40/IP67, IK10



## Anti-vandal metal push button



- Φ 16mm Diameter
- Switch Rating: 3A/250VAC
- Contact Configuration: 1NO1NC/2NO2NC
- Operation Type: Momentary/Latching
- The Front Shape: High Concave Round
- The Crust Material: Stainless Steel/ Nickel Plated Brass
- Head Color: R/G/Y/O/B/W/N



Specification		LAS2GQC-□■/◎/☆	LAS2GQG-□■/△/◎/☆	
The Front Shape		Concave Round	High Concave Round	
Terminal Type		Pin Terminal(1.8×0.4mm)	Pin Terminal(1.8×0.4mm)	
Switching		C(single-break fast-motion changeover contact)	C(single - break fast - motion changeover contact)	
Max. Switch Rating		Ith:3A Ui:250VAC	Ith:3A Ui:250VAC	
Contact Resistance		≤50mΩ	≤50mΩ	
Insulation Resistance		≥1000MΩ	≥1000MΩ	
Dielectric Intensity		2000VAC	2000VAC	
Operating Temp		-20℃ ~ +55℃	-20°C ~ +55°C	
Mechanical Life		200,000 cycles	200,000 cycles	
Electrical Life		50,000 cycles	50,000 cycles	
Panel Thickness		1 ~ 10mm	1 ~ 10mm	
Torque		5 ~ 14Nm	5 ~ 14Nm	
Operation Pressure		2.5~4N	2.5~4N	
Operation Travel		About 2.8mm	About 2.8mm	
IP Degree		IP40/IP67,IK10	IP40/IP67,IK09	
Head Color		Machine brushed	R G Y O B W N	
	Contact	Silver Alloy	Silver Alloy	
Material	Button	Stainless Steel/Nickel Plated Brass	Zn-Al Alloy	
	Body	Stainless Steel/Nickel Plated Brass	Stainless Steel/Nickel Plated Brass	
	Base	PBT	PBT	
	RoHS	Made to order	Made to order	

17 <u>www.onpow.com</u>